

## Welcome to the

## Write on Track Program!

*Write on Track* helps third graders become better writers, readers, test takers, and learners.

- The **Process of Writing** guides your students from prewriting to publication of a final document.
- The **Forms of Writing** help students write great essays, news stories, time-travel fantasies, and much more!
- The **Tools of Learning** help students improve reading, speaking, studying, test taking, and using technology.
- The **Proofreader's Guide** teaches punctuation, spelling, mechanics, usage, and grammar.
- The **Student Almanac** supports writing in English, math, science, and social studies!






The free, online *Write on Track Teacher's Guide* leads you page by page through the student handbook. Check out k12.thoughtfullearning.com/WOTTG:

- Scope and Sequence
- Yearlong Timetable
- Getting-Started Activities
- Chapter-by-Chapter Guide to the Student Handbook
- Assessing Writing
- Activities and Handouts


The *Write on Track SkillsBook* overflows with fun language activities that help your students improve the correctness of their writing:

- Punctuation
- Mechanics
- Usage

- Spelling
- Sentences
- Grammar



## Getting Started with Write on Track




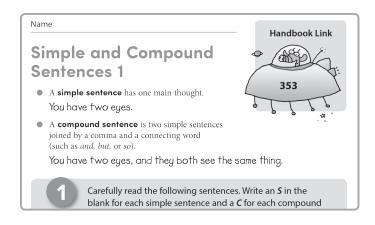
Step 1 Go to the free *Teacher's Guide* k12.thoughtfullearning.com/WOTTG.

- Select the suggested Yearlong Timetable to see what you'll be teaching.
- Select **Getting-Started Activities** to introduce the program.

Step 2 Select the chapter you want to teach, such as "Understanding Writing"

- Read the Start-Up Activity and Think About It quotation.
- Note the Common Core State Standards you are teaching.
- Follow the **page-by-page guidelines** for teaching the material.
- Use download activities, minilessons, additional models, more topics, and many more resources.





Step 3 Integrate *SkillsBook* activities with authentic student writing.

- Assign skills activities from the Write on Track SkillsBook as shown in the Yearlong Timetable.
- Have students immediately apply their learning to their current and future compositions.

Step 4 Assess writing using checklists, peer-response sheets, rubrics, and sample assessments.

• Prepare students for success on high-stakes writing assessments.