

## Welcome to the

## Write on Course 20-20 Program!

Write on Course 20-20 is the perfect resource to help 6th, 7th, and 8th grade students become better writers, readers, test takers, and learners. This student handbook has five major sections.

- The **Process of Writing** guides students from prewriting to publishing.
- The Forms of Writing help students write effective essays, reports, stories, poems, and more.
- The **Tools of Learning** help students study, read, listen, speak, and take tests.
- The **Proofreader's Guide** teaches punctuation. capitalization, spelling, and grammar.
- The **Student Almanac** helps students use the handbook in English, science, social studies, and math!






The free, online Write on Course 20-20 Teacher's Guide leads you page by page through the student handbook. Check out k12.thoughtfullearning.com/WOCTG:


- Scope and Sequence
- Yearlong Timetable
- Getting-Started Activities
- Chapter-by-Chapter Guide to the Student Handbook
- Assessing Writing
- Activities and Handouts

The Write on Course 20-20 SkillsBooks for grades 6, 7, and 8 overflow with fun language activities that help your students improve the correctness of their writing:

- Punctuation
- Mechanics
- Usage
- Spelling
- Sentences
- Grammar









Week Write on Course 20-20 Handbook or SkillsBook

1 Getting Started Activities
Why Write? xii-xiii
Writing in Journals 129-134

2 Understanding Writing 1-6
One Writer's Process 7-16
Creating Sentences 79-90
Conventions: Sentence Basics 80-81, 526-530


• SB6 63-80
• SB7 69-86
• SB8 65-82

Step 1 Go to the free *Teacher's Guide* k12.thoughtfullearning.com/WOCTG.

- Select the suggested Yearlong Timetable to see what you'll be teaching.
- Select **Getting-Started Activities** to introduce the program.

Step 2 Select the chapter you want to teach, such as "Understanding Writing."

- Read the Start-Up Activity and Think About It quotation.
- Note the Common Core State Standards you are teaching.
- Follow the page-by-page guidelines for teaching the material.
- Use download activities, minilessons, additional models, more topics, and many more resources.



## Types of Sentences 1 Skilled writers vary the lengths of their sentences. Using too many short sentences makes writing choppy; however, using too many long sentences can make writing confusing. When you write, try to mix simple, compound, complex, and compound-complex sentences to achieve variety and clarity. (See 529.3–530.3 in Write on Course 20-20 for more on types of sentences.) Examples Simple Sentence: Mateo and Maria love in-line skating. Compound Sentence: They play on a roller-hockey team, and they enjoy the competition.

Step 3 Integrate *SkillsBook* activities with authentic student writing.

- Assign skills activities from SkillsBook
   6, 7, or 8 as shown in the Yearlong
   Timetable.
- Have students immediately apply their learning in their current and future compositions.

Step 4 Assess writing using checklists, peer-response sheets, rubrics, and sample assessments.

• Prepare students for success on high-stakes writing assessments.